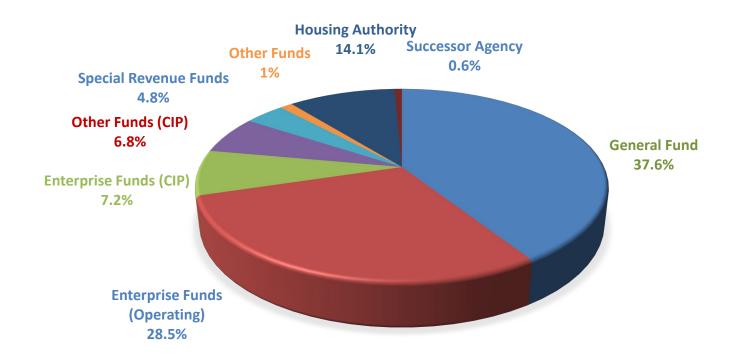


FY 2023-24 Budget at a Glance

Santa Rosa's Fiscal Year (FY) 2023-24 Operating and Capital Budget is \$536.9 million across all funds and is comprised of \$462.1 million of operational funding and \$74.8 million of capital project funding. This represents a total increase of \$55.7 million or 11.6% over the FY 2022-23 adopted budget. Operations are increasing by \$49.2 million or 11.9% and the Capital Improvement Program (CIP) is increasing by \$6.4 million or 9.4%, as shown in the following table.

FUND TYPE	FY 2022-23 ADOPTED BUDGET (in millions)	FY 2023-24 ADOPTED BUDGET (in millions)	\$ Dollar Increase/ (Decrease) (in millions)	% Percent Increase/ (Decrease)
General Fund	\$190.3	\$201.6	\$11.3	6.0%
Enterprise Funds (Operating)	143.1	150.6	7.6	5.3%
Enterprise Funds (CIP)	37.8	38.6	0.8	2.2%
Other Funds (CIP)	30.6	36.3	5.6	18.3%
Special Revenue Funds	16.5	25.7	9.1	55.4%
Other Funds	5.4	5.4	0.1	1.9%
Housing Authority	54.6	75.7	21.1	38.7%
Successor Agency to RDA	3.0	3.0	0.0	0.0%
TOTAL	\$481.3	\$536.9	\$55.7	11.6%
Operations (net of CIP)	\$412.9	\$462.1	\$49.2	11.9%
CIP only	\$68.4	\$74.8	\$6.4	9.4%

Total Citywide Expenditures - % by Fund

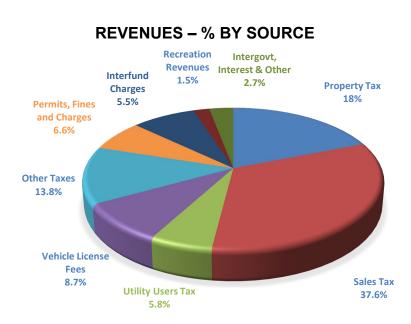




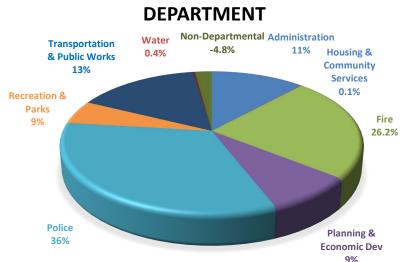
General Fund

The General Fund is the main operating fund for the City of Santa Rosa. For FY 2023-24 the General Fund revenues are estimated at \$201.9 million. Sales and Property Tax are the two largest revenue sources for the City's General Fund, together accounting for half of General Fund revenue. The FY 2023-24 General Fund expenditure budget of \$201.6 million increased by \$11.3 million or 6% from the prior fiscal year. Expenditures can be broken down into three broad categories – Salaries and Benefits, Services & Supplies, and Operating Projects. The General Fund Revenues and Expenditures are shown in the following charts and graphs:

FY 2023-24 General Fund Budgeted Revenues			
SOURCE	REVENUES (in millions)		
Property Tax	\$36.3		
Sales Tax	75.9		
Utility Users Tax	11.6		
Vehicle License Fees	17.5		
Other Taxes	27.8		
Permits, Fines and Charges	13.3		
Interfund Charges	11		
Recreational Revenue	3		
Intergovernmental, Interest & Misc.	5.5		
TOTAL	\$201.9		



FY 2023-24 General Fund Budgeted				
Expenditures				
DEDARTMENT	EXPENDITURES			
DEPARTMENT	(in millions)			
Administration*	\$21.4			
Housing & Community	0.1			
Services	0.1			
Fire	53.5			
Planning & Economic	17.6			
Development	17.0			
Police	72.9			
Recreation & Parks	18.0			
Transportation & Public	27.0			
Works	21.0			
Water	0.8			
Non-Departmental	-9.6			
TOTAL	\$201.6			



EXPENDITURES – % BY